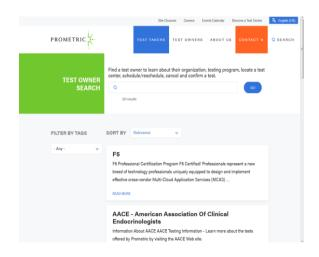
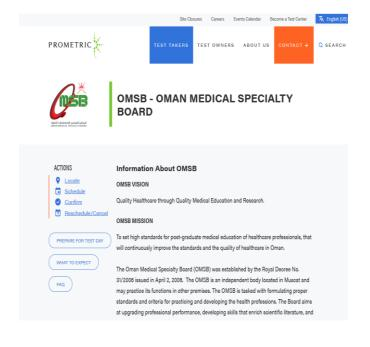
Oman Medical Specialty Board

Registration Process

- 1. In the address bar of your web browser, type www.prometric.com and you will be directed to the homepage. Once you are in the homepage, click Test Takers and click Find My Exam.
- 2. In the Test Owner Search, type OMSB and click Go.

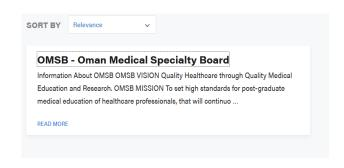


4. On the left side of the page, click Schedule.





3. Click OMSB - Oman Medical Specialty Board



5. Choose the country where you will take the exam and click Next.

Choose the country in which you would like to schedule your appointment, or the country in which you've already scheduled your appointment, then click Next.
Country:
OMAN ▼
6. Read the Information Review.
Information Review
Registration Requirements "When you schedule your appointment, you should be prepared to provide any of the following information: The name used to schedule your appointment must exactly match the name shown on your identification. At a minimum, the identification must be a valid, PassporMD card that shows your name in the English alphabet, your signature and your photograph.Your Prometric Testing I.D. (SP#) Number if applicable. Contact phone numbers - if there is a problem, we will use these

Registration Requirements

"When you schedule your appointment, you should be prepared to provide any of the following information: The name used to schedule your appointment must exactly match the name shown on your identification. At a minimum, the identification must be a valid, Passport/D card that shows your name in the English alphabet, your signature and your photograph. Your Prometric Testing LD, (SP#) Number if applicable. Contact phone numbers - If there is a problem, we will use these numbers to reach you Mailing address - Please provide full postal address shere you can be contacted Exam number and/or title E-mail address - Once again for contact purposes, this is often the fastest and most effective means of contact."

What to Bring to the Testing Center

When you go to the Testing Center, you should take with you the same form of identification that you used to register with, your Passport. At check in, this will be verified and if the ID does not match, you may be refused testing. OMSB will not accept candidates who have not completed this information and failure to do so may result in your result being withheld.

What Time to Arrive at the Testing Center

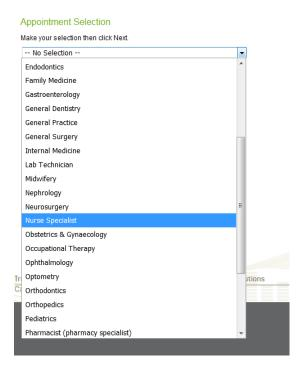
Arrive at the Testing Center 30 minutes before the scheduled appointment to allow time for check-in procedures. If you are late in arriving, you will not be allowed to test and will incur a penalty fee for lost computer time in order to re-establish your eligibility.

Next >

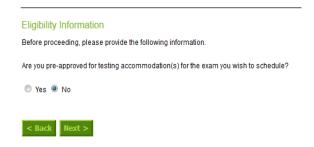
7. Read the Privacy Policy Review.



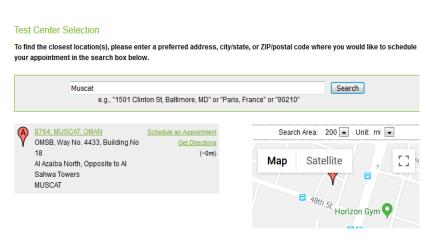
9. Choose your specific exam and click Next.



8. For the Eligibility Information, tick No and click Next.

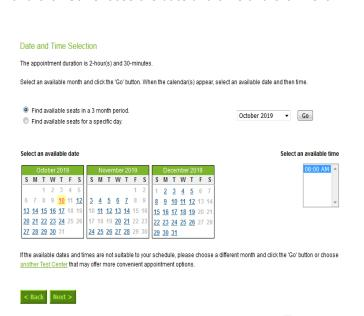


10. Type Muscat in the search box (or the specific city where you will take the exam) and click Search. Then, click Schedule an Appointment.



11. Read the Prometric Biometric Consent.

12. Select the month when would you like to take the exam and click Go. Choose the date and time and click Next.





13. Fill up the Additional Information, especially those with asterisk, and click Next.

Additional Information		
The name used to schedule your appointment must exactly match the name shown on your identification. At a minimum, the identification must be a valid, government-issued ID that shows your name in the English alphabet, your signature and your photograph. Additional identification policies may apply; please check with your sponsoring organization for details.		
Before proceeding, please provide the following information.		
Required fields are marked with an asterisk (*)		
* Gender:	Female ▼	
* First (Given) Name:	Cassandra	
Middle Name:		
* Last (Family) Name:	Emeric	
* Country:	OMAN ▼	
* City:	Muscat	
State/Province:	No Selection ▼	
* Date of Birth:	Day 1 ▼ Month Jan ▼ Year 2000	
* Government ID:	123456789	
* Government ID Issuing Country:	OMAN ▼	
License Number:		
* Institute:	OTHER ▼	
* Nationalities:	German ▼	
Occupation:		
* Employer:	N/A	
* Email Address:	cassandra.emeric@gmail.com	
* Validate Email:	cassandra.emeric@gmail.com	
Fax Phone:		
* Home (Evening) Phone:	24181054	
* Mobile Phone:	24181604	
< Back Next >		

14. Enter the card details for the payment and click Next.



- 15. COMPLETE APPOINTMENT: Check the details and click COMPLETE APPOINTMENT to complete the registration.
- 16. CONFIRMATION EMAIL: Once the registration is successful, a CONFIRMATION EMAIL will be sent to the email address that you put in the ADDITIONAL INFORMATION.

IMPORTANT REMINDERS ON THE EXAM DAY

Bring at least one valid ID (passport and/or national ID card) and make sure it is not expired.

Arrive at the test center 1 hour before your scheduled time. If you are more than 30 minutes late, you may not be allowed to take the exam.

CONTACT DETAILS:

PROMETRIC TEST CENTER

Phone numbers: 24181660, 24181054, 24181604 Email address: 8764muscat@omsb.org

DATAFLOW VERIFICATION

Phone numbers: 24181008, 24181155, 24181123, 24181145

Email address: cert.equ@omsb.org

OMAN MINISTRY OF HEALTH

Phone numbers: 24603996, 24946374

Email address: omle.oman@gmail.com, omle@moh.gov.om, human.resources@moh.gov.om,

dg.phe@moh.gov.om